

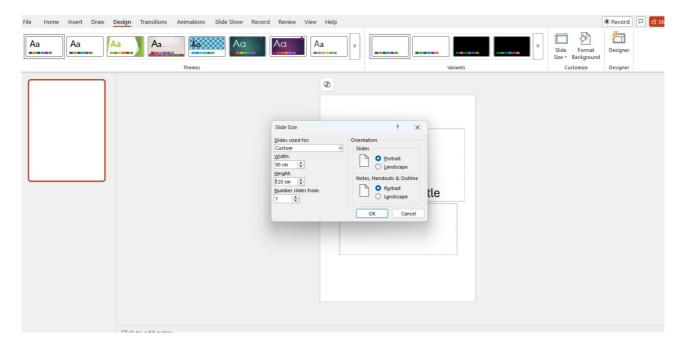
e-POSTERS ON DIGITAL SCREENS

DEADLINE: Friday April 11th - 23:59 (CEST)

POSTER TECHNICAL GUIDELINES

- Posters should be uploaded in PowerPoint (.ppt/.pptx) or in a pdf format
- You can use template which will be provided by the Organization.

If you wish to use your own template, please follow the instructions: page format should be 90 x 120cm (custom) portrait




- Maximum 2 pages per poster. The whole content should be fixed in one single file NOT in separate files
- Arial font (recommended) size 24 (minimum readable)
- PowerPoint effects are not supported
- The PowerPoint document containing each poster should be named with the assigned <u>presentation code number</u> (no letters). For example: "33.ppt/33.pptx" or "33.pdf". Blank spaces on file name are not allowed
- Avoid using too long names for the file name nor punctuation marks

<u>Deadline to upload</u> the poster with proposed guidelines, or any modification therefore, will be <u>April 11th 2025</u>.

HOW TO SUBMIT YOUR POSTER:

- 1. Click here: http://posters.dlsystem.net and follow the instructions
- 2. Enter your email address in *"User" and press the "LOGIN" button



^{*} Your username is the email address where you received previous notification. If you not use this email address, the system will not allow to enter.

If you have any issues, please contact us: postersdls@gmail.com

3. Once you get access to general Congress section, select "WSRM 2025 Congress", and press "Enter".



Note: if you have posters accepted in several congresses, the complete list of congresses will be displayed on this screen.




4. Select the poster to be uploaded, the id of the communication and the title of this poster will appear.

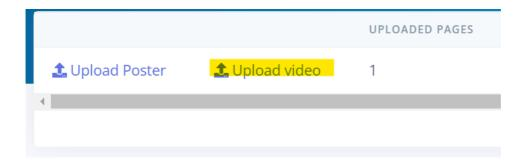


5. Click on "UPLOAD POSTER" to get access to the section where you can search for it.

Click on "BROWSE" and pick your file from your device.



There is a possibility to upgrade your poster with a video up to 3 minutes. The video file must be submitted separately from the presentation, in any standard video format ".mp4" together when uploading the poster.







Name the video file with the same name as the poster file. For example: "33.mp4". The video should not be included in the presentation but uploaded on a different file. A button on the interactive totems at the venue will be available to watch the video at any time.

- 6. Once the file is uploaded and converted, the pages of your poster will appear in thumbnail. The small images of your poster at the bottom of the screen will appear, which means that we have successfully received your poster.
- 7. The system will automatically send you an email notifying you the correct submission. If you do not receive it immediately, please check your spam folder. It might be also your ISP since this is an automatic message which can be blocked. If you have any issues, please contact us: postersdls@gmail.com.
- 8. Changes and modifications are allowed before the deadline (April 11th). To do so, please follow the above process.

For general questions or clarifications contact us: Mr. Joaquín Arribas Tel.+ 34 91 559 87 57/ + 34 644 535 006 from 9:00 to 14:00 & from 15:00 to 18:00 Monday to Thursday, and on Friday from 9:00 to 15:00 or e-mail us at postersdls@gmail.com

Note: last minute submission is not recommended: the process of converting and uploading could be slowed down when high volume of interaction by exceeding poster uploading process up to 60 seconds.